# Instrument mounting Mounting flanges, panel cutouts

WIKA data sheet IN 00.04

max. 9

p Ð 1241800.01

#### **Mounting flanges**

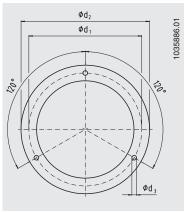
Circular housing, without electrical accessories

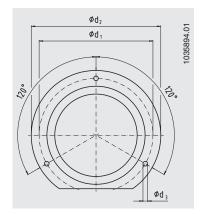
#### Front mounting flange for panel mounting

NS	Recommended panel cutout <sup>1)</sup>
40	Ø 44 ±0.3 mm
50	Ø 54 ±0.3 mm
63	Ø 67 ±0.3 mm
80	Ø 84 ±0.3 mm
100	Ø 104 ±0.5 mm
160	Ø 164 ±0.5 mm
250	Ø 254 ±0.5 mm

1) With back mount connection

**Rear mounting** flange for surface mounting<sup>2)</sup>





Nominal				
size	d <sub>1</sub>	d <sub>2</sub>	d <sub>3</sub>	d <sub>4</sub> max.
40	51	61	3.6	44
50	60	71	3.6	55.5
63	75	85	3.6	69
80	95	110	4.8	88
100	117	132	4.8	108
160	178	196	5.8	168
250	270	285	5.8	-

Triangular bezel

NS

40

50

63

80

for panel mounting

Recommended panel cutout 1)

Ø 41.5 +0.5 mm

Ø 64.5 +0.5 mm

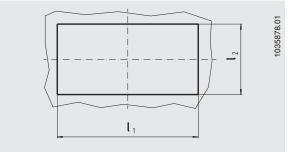
Ø 51 ±0.5 mm

Ø 82 ±1 mm 100 Ø 102 +1 mm 160 Ø 162.6 +1 mm 1) With back mount connection

2) For some models this is achieved through three mounting lugs

## Panel cutout in accordance with DIN 43700

Square and rectangular housings



Nominal	Dimensions in mm				
size	I <sub>1</sub>	Permissible tolerance	I <sub>2</sub>	Permissible tolerance	
48 x 24	45	+0.6	22.2	+0.3	
72 x 36	68	+0.7	33	+0.6	
72 x 72	68	+0.7	68	+0.7	
96 x 96	92	+0.8	92	+0.8	
144 x 72	138	+1.0	68	+0.7	
144 x 144	138	+1.0	138	+1.0	

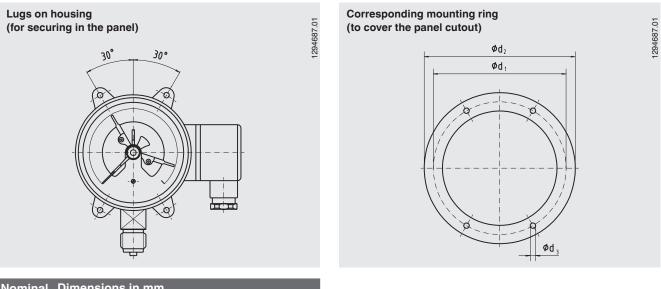
WIKA data sheet IN 00.04 · 04/2012



Page 1 of 2

### Panel mounting flange

Circular housing, with electrical accessories

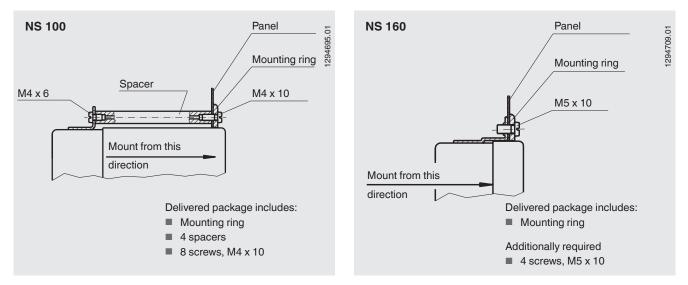


Nominal	Dimensions in mm					
size	d <sub>1</sub>	d <sub>2</sub>	d <sub>3</sub>	Panel cutout Ø		
100	116	132	4.8	105		
160	178	196	5.8 <sup>1)</sup>	165		

1) Mounting lugs with M5 internal thread

# Mounting principle with front mounting flange

with electrical accessories



Note: In addition to this overview, model-specific mounting drawings are available on request.

© 2008 WIKA Alexander Wiegand SE & Co. KG, all rights reserved. The specifications given in this document represent the state of engineering at the time of publishing. We reserve the right to make modifications to the specifications and materials.

Page 2 of 2

WIKA Data sheet IN 00.04 · 04/2012



WIKA Alexander Wiegand SE & Co. KG Alexander-Wiegand-Straße 30 63911 Klingenberg/Germany Tel. (+49) 9372/132-0 Fax (+49) 9372/132-406 E-mail info@wika.de www.wika.de