

LPS Linear Position Sensor



The Luminator LPS is specifically designed to provide position feedback on linear control valves and knifegate valves. Onboard Green or Red LEDs increase safety and awareness for plant operators.

Features: 316 stainless steel enclosure Green or Red BriteLite LEDs

Hermetically sealed sensors

TopWorx VIP Bracket Kits are available for most linear control valve and quarter-turn actuators worldwide.

Mounting

- 1. Mount the LPS using the appropriate mounting kit. If utilizing two sensors, make sure one is set for "Open" and one is set for "Closed."
- 2. Sensors are not position or axis sensitive and can be mounted in any plane.
- 3. All wiring methods for hazardous and nonhazardous locations should be in accordance with the latest edition of the National Electrical Code and comply with all local codes.



Typical Linear Installation



Typical Rotary Installation

Testino

 To test operation with LED indication in shop prior to field connection, it is required that a constant current source be used, such as a TransmationTM or AltekTM calibrator. The Luminator is designed to operate with a load.

Caution: permanent damage will occur if a live voltage source is directly connected to a Luminator.

- 2. A 24V power supply may be used also. A 200-1k ohm resistor should be used on the N/O leg of the switch. Many power supplies do not have clipping ciruits to dampen power surges when energized and permanent damage may occur.
- 3. A third test option is to use a 9V battery connected between COM and N/O.

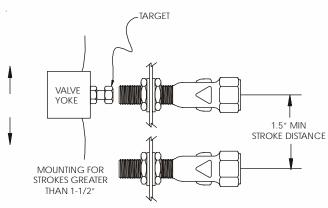


Figure 1. Target View



SPST			
Pin 1	=	GND	
Pin 2	=	COM	
Pin 3	=	N/O	



SPDT
Pin 1 = COM
Pin 2 = N/O
Pin 3 = N/C
Pin 4 = GND

Figure 2. Mini-change connectors

Contact Seal	Rating		
	With LED	Without LED	
SPST	Hermetic	0.25A @ 120VAC 0.25A @ 24VDC	3A @ 120VAC 2A @ 24VDC
SPDT	Hermetic	0.25A @ 120VAC 0.25A @ 24VDC	1A @ 120VAC 1/2A @ 24VDC



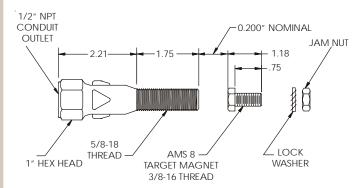


Figure 3. Dimensional Drawing

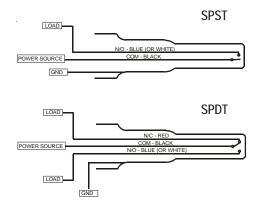


Figure 4. Schematic

NOTE: LED indication on N/O contact closure only

Switch requires a load to operate; direct power will damage switch

About Valvetop

Valvetop valve networking and control devices link on/off valves to process control systems via a variety of fieldbus protocols. Valvetop valve controllers and monitors support multiple bus protocols, operate in the most demanding plant conditions, and carry a variety of global approvals. Whether your application is rotary or linear, fieldbus or conventional, hazardous or general purpose, we have a suitable solution for you.

For inquiries, contact TopWorx at:

502.969.8000 www.topworx.com info@topworx.com

About TopWorx

TopWorx is the leader in field networking, valve control, and position sensing solutions for the process industries. Our products and services help plants, mills, and pipelines improve their performance by making it easy to implement modern automation technologies.

Warranty

TopWorx, Inc., warrants that each item of new equipment manufactured by it will be free from defects in material and workmanship under normal use and service; its obligation under this Warranty, being limited to making good, at its factory, and part of parts thereof, which shall be returned to it with transportation charges prepaid, within one year after the date of the purchase of such equipment by the original purchaser, and which its examination shall disclose to its satisfaction to have been thus defective. TopWorx, Inc., however, assumes no risk or liability for results of the use of the products purchased from it.

THIS WARRANTY IS IN LIEU OF ALL OTHER WARRANTIES, WHETHER OF MER-CHANTABILITY FITNESS, OR OTHERWISE EXPRESSED OR IMPLIED, AND ALL OTHER OBLIGATIONS OR LIABILITIES AND GENERAL EQUIPMENT AND MANUFACTURING COMPANY, INC., NEITHER ASSUMES, NOR AUTHORIZES ANY PERSON TO ASSUME FOR IT ANY OTHER LIABILITY IN CONNECTION WITH THE SALE OF THIS EQUIPMENT.

No claims for labor in replacing defective parts and equipment and consequential damages will be allowed by the Company.

This Warranty shall not apply to equipment which has been subjected to misuse, negligence or accident.

This Warranty shall not apply to any equipment which shall have been repaired or altered, outside the Company's factory so as to affect such equipment's stability or reliability in the judgement of the Company.



3300 Fern Valley Road Louisville, Kentucky 40213 USA

> 502.969.8000 phone 502.969.5911 fax info@topworx.com

www.topworx.com

TopWorx, Valvetop, Lumitech, GO Switch, and VIP are all trademarks of TopWorx, Inc. All other marks used in this document are the property of their respective owners.

© TopWorx, Inc. All rights reserved.