Pressure Relief Valve

Series 8010

Features

- High flow
- Extended seat life
- Factory pre-set or field adjustable
- Optional tamper-proof cap
- Stainless steel internals
- ► Metal-to-metal seal

Applications

- Pump system safety
- Hydraulic power units
- Tank protection
- Accumulator systems



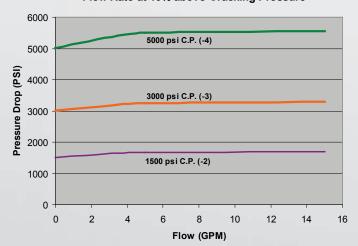
Pressure Setpoint Adjustment:

Loosen hex nut with open-end wrench. Using allen key turn adjustment screw clockwise to increase, counterclockwise to decrease set point.

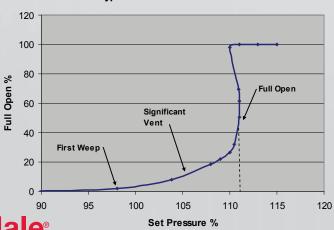
General Specifications*

Working Pressure:	Hydraulic oil up to 5500 psi (380 bar)
Process Fitting Proof Pressure:	10,000 psi (690 bar)
Max Housing Back Pressure:	1000 psi (69 bar)
Pressure Ranges:	500 - 1500 psi (35 - 105 bar)
	1600 - 3500 psi (110 - 240 bar)
	3600 - 5500 psi (248 - 380 bar)
Maximum Flow Rate:	15 GPM
Wetted Material: Process Fitting:	Heat-treated 410 stainless steel
Adjustment Stud:	316 stainless steel
Washer:	304 stainless steel
Spring Retainer:	416 stainless steel
Spring:	Powder-coated high strength steel
Ball:	Tungsten carbide
Housing:	Powder-coated ductile iron
Weight:	2.5 lbs.
Pressure Connection:	3/4" NPTM x 3/4" NPTF
Orifice Size:	0.318" (typical)
Temperature Range:	-40° to +200°F (-40° to +93°C)
Pressure Settings:	It is recommended that cracking pressure be set 10% above working pressure.

Flow Rate at 10% above Cracking Pressure



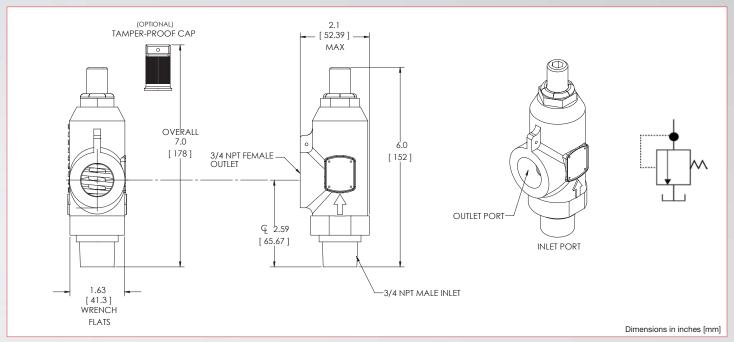
Typical 8014 Lift Characteristics

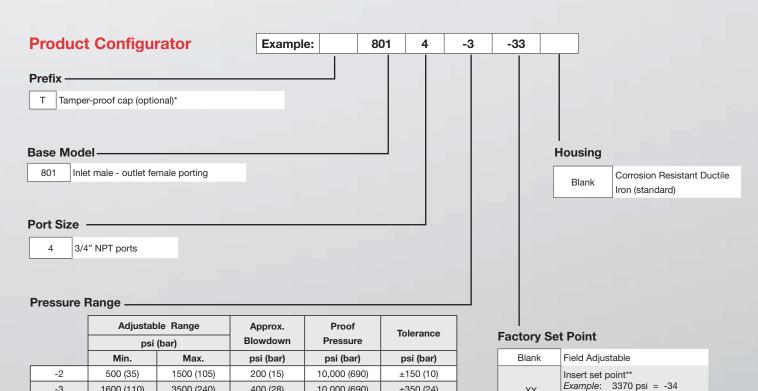




^{*} See product configurator for additional options.

Technical Drawings





3500 (240)

5500 (380)

400 (28)

600 (42)

1600 (110)

3600 (248)

-3

-4

3310 psi = -33

700 psi = -07

±350 (24)

±550 (38)

-XX

** Set point: round to the nearest hundred.

10,000 (690)

10,000 (690)

^{*} Tamper-proof cap option requires the factory to set relief pressure.