#### Type 60 & Type 65

#### **Pre-set Pressure Regulators**

#### Features

- · Pre-Set, ideal for OSHA regulations
- Superior regulation characteristics
- Rugged, corrosion-resistant construction
- Excellent stability and repeatability
- Self-relieving
- Low droop at high flow
- Several mounting options
- Low cost

#### **Applications**

The design of these regulators is especially well suited to pilot-operated controllers, and instruments, as well as applications such as air chucks, air spray guns, air cylinders and actuators, and a wide range of industrial pneumatic systems and equipment.

# Type 65 Type 65 Type 65 Type 65 Pressure Regulator Series



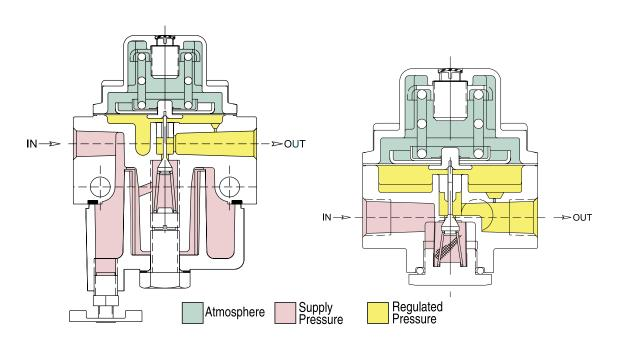
#### Description

Marsh Bellofram's General Purpose Type 60 and Type 65 Precision Air Regulators are reliable precision units designed for instrumentation and general purpose use. The Type 60 is a pre-set, fixed-pressure unit with a dripwell. The Type 65 is similar to the Type 60, but without a dripwell.

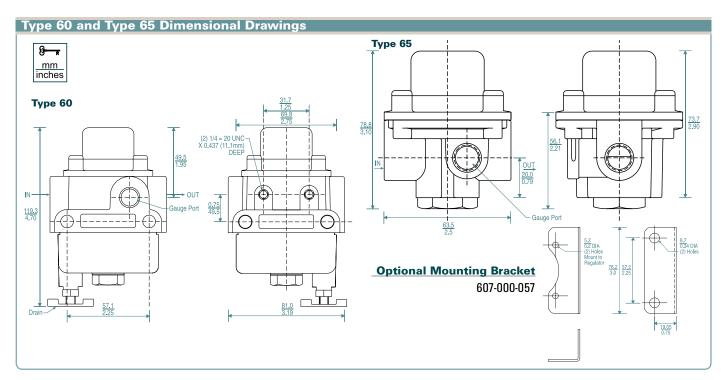
Test data for these regulators show excellent performance characteristics compared with those of similar units presently on the market. These Marsh Bellofram regulators are generally superior in regulated pressure vs. flow, forward-to-reverse flow offset, supply pressure sensitivity, repeatability and stability.

Ruggedly designed and constructed, the regulators have housings of diecast aluminum. Both models are finished with vinyl paint (which resist scratching, weathering and other physical abuse), and are pressure and leak tested prior to shipment from the factory.

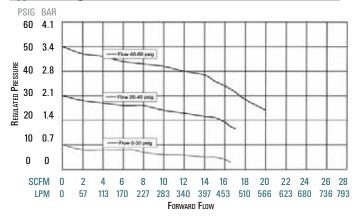
Careful design and quality materials throughout assure long, trouble-free operation in the most difficult industrial environments. A rubberized, soft-seat valve stem provides positive shut-off and "forgives" dirt or other foreign matter. An aspirator maintains downstream pressure and compensates for droop when high flow occurs. The gauge port is convenient for gauge installation and can also be used as an additional full flow outlet. The Type 65 regulator has a 60-mesh 304 stainless steel screen to block foreign particles from entering the output stream. The Type 60 regulator has a unique self-cleaning nylon 40 micron mesh filter that can be easily removed. Type 60 and Type 65 tamper resistant regulators meet OSHA requirements for air supplied to hand-held air guns (if preset to 30 psig).



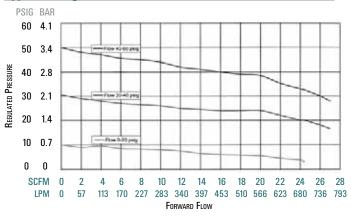
	Type 60	Type 65		
Sensitivity	1" (2.5 cm) Water Column	1" (2.5 cm) Water Column		
Flow @ 100 PSIG (6.9 BAR) Supply 20 PSIG (1.4 BAR) outlet	20 SCFM (566 LPM)	20 SCFM (566 LPM)		
Effect of Supply Pressure variation (25 PSIG) on Outlet Pressure	< 0.2 PSIG (0.01 BAR) for 25 PSIG (1.7 BAR)	< 0.2 PSIG (0.01 BAR) for 25 PSIG (1.7 BAR)		
Exhaust Capacity@ 5 psig above 20 PSIG setpoint	0.1 SCFM (2.8 LPM)	0.1 SCFM (2.8 LPM)		
Maximum Supply Pressure	250 PSIG (17.3 BAR)	250 PSIG (17.3 BAR)		
Effect of Changes in Flow on Regulated Pressure (100 PSIG/6.9 BAR Supply)	3 PSIG (0.2 BAR) for 10 SCFM ( 283 LPM) (1/4 NPT, 20 PSIG / 1.4 BAR set point)	3 PSIG (0.2 BAR) for 10 SCFM (283 LPM) (1/4 NPT, 20 PSIG / 1.4 BAR set point)		
Output Pressure Range	0-20 PSIG (0-1.4 BAR) 20-40 PSIG (1.4-2.8 BAR) 40-60 PSIG (2.8-4.1 BAR)	0-20 PSIG (0-1.4 BAR) 20-40 PSIG (1.4-2.8 BAR) 40-60 PSIG (2.8-4.1 BAR)		
Total Air Consumption @ Maximum Output	6 SCFH (2.84 LPM) Maximum	6 SCFH (2.84 LPM) Maximum		
Port Size	1/4 NPT, BSPT	1/4 NPT, BSPT		
Materials of Construction	Body: Diecast aluminum with vinyl paint Adjusting Screw: Plated steel Trim: Plated steel, brass, acetal resin Diaphragm: Buna-N elastomer with polyester fabric Spring: Music wire	Body: Diecast aluminum with vinyl paint Adjusting Screw: Plated steel Trim: Plated steel, brass, acetal resin Diaphragm: Buna-N elastomer with polyester fabric Spring: Music wire		
Size	3.19" X 3.19" X 4.70" (81 X 81 X 119 mm)	2.5" X 2.5" X 3.13"		
Weight	1.59 lb. (0.7 kg)	0.69 lb. ( 0.3 kg)		
Mounting	Pipe, Bracket or Thru Body Holes	Pipe or Bracket		







Type 65: Regulated Pressure VS. Flow



Type 60 and Type 65 Ordering Information								
	Dont Number	Port Siz e	Set Point Range					
	Part Number	(NPT)	BAR	PSIG				
Type 60	960-070-000	60-070-000 0-1.4		0-20				
	960-109-000	1/4	1.4-2.8	20-40				
	960-110-000		2.8-4.1	40-60				
Type 65	960-071-000	-071-000 0-1.4		0-20				
	960-150-000	1/4	1.4-2.8	20-40				
	960-151-000		2.8-4.1	40-60				

NOTE: Because the Types 60 and 65 are preset at the factory, it is necessary to provide the supply pressure and preset pressure setting when ordering.

Type 60 and Type 65 Option Ordering Matrix										
Repl	Replace last three digits of part number with digits from table below.									
Optio	Option 1		2	4	5	7	8	10	11	
1	Fluorocarbon Pintle	001	021	041	051	071	081	101	111	
2	Non-Relieving 002		042	052	072	082		112		
4	5 Micron Filter (Type 60 only)			004	054	074	084	104	114	
5	Epoxy Finish				005	075	085	105	115	
7	Mounting Bracket				007	087	107	117		
8	Pressure Gauge 008						108	118		
10	Soft Relief Seat					010	110			
11	Fluorocarbon Diaphragm						011			

## precision BELLOFRAM COLLEGE BELLETO

The Type 65 small stature makes



it ideal for compact applications

### A special elastomeric pintle used where elements in the supply air, such as flame retardant synthetic lubricants, are particularly destructive to

#### Used in applications where it is desirable to relieve pressure downstream of the regulator, for some constant flow applications, and where the gas flowing through the regulator must not escape at the regulator. Non-relieving regulators should not be used for low or no flow applications.

#### 5 Micron Filter

**Non-Relieving** 

Replaces the 40 micron filter supplied with the standard Type 60 for more complete air filtration. P/N 677-000-002

#### **Corrosive Resistant Epoxy Finish**

**Options and Accessories:** 

**Fluorocarbon Pintle** 

ordinary pintle material.

An epoxy paint applied to the body, bonnet and dripwell of the regulator exterior surfaces to provide increased corrosion resistance.

#### **Mounting Bracket**

Steel (dichromate finish) bracket for side mounting. P/N 607-000-057

#### **Pressure Gauge**

Dual scale 2 in. (50.8 mm) gauges.

When specified with a regulator, the correct range will be supplied. (NPT versions only)

#### **Soft Relief Seat**

Used in applications where it is desirable to reduce the standard bleed rate from 6 SCFH (2.83 LPM) to less than 0.1 SCFH (0.05 LPM).

#### Fluorocarbon Diaphragm

Diaphragm as well as all seals are made of fluorocarbon elastomer to prevent deterioration from elements in the air supply, such as flame retardant synthetic lubricants normally destructive to standard Nitrile

To order BSPT add "BSPT" to end of part number.



