The ATC 314 is an economical multi-range solid-state TDR with two models; one for off-delay (delay-on-break) and one for interval-on-delay operation. With three dial-selected adjustable ranges, it provides any timing period between 0.035 and 100 SEC with excellent repeat accuracy even with wide changes in voltage, temperature and reset time.

OFF-DELAY MODEL: Presuming the AC line is energizing the unit continuously, when the start switch is closed the relay energizes, the pilot light goes on and the unit resets. Opening the start switch begins the timing cycle. A relaxation oscillator runs at a rate determined by the set pot. When the oscillator count is equal to the level set by the range switch, a digital count circuit is satisfied and the unit times out.

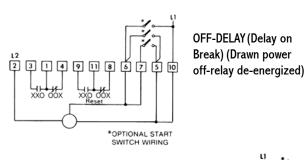
At time out, the timing circuit and relay are de-energized and the pilot light goes off. Closing the start switch resets the unit. After a power failure (or on first startup) the unit will go to the timed out condition (relay de-energized) until the unit is reset by closing the start switch to begin a new cycle.

INTERVAL-ON-DELAY MODEL: Timing begins when the start switch is closed; simultaneously the relay is energized and the pilot light goes on. Either a momentary/sustained start or a sustained start input can be used (see wiring). Reset is accomplished by de-energizing the unit. At time-out, the timing circuit and relay are de-energized and the pilot light goes off.

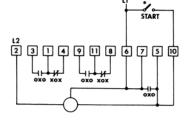


Plug-In Multi-Range Off-Delay/Interval

WIRING

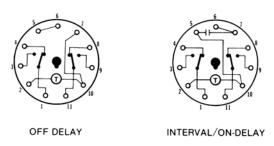


INTERVAL-ON-DELAY Momentary or Sustained Start Sustained Start*



*Replace start switch with jumper for sustained start only

TERMINAL WIRING



11 PIN SURFACE MOUNT SOCKET

MODEL NUMBER

MODEL NUMBER	314B				
RANGE					
Three dial-selected ranges		134			
(1 SEC,10 SEC,100 SEC)					
Special 000					
VOLTAGE & FREQUENCY					
120 VAC, 50/60 Hz			Q		
240 VAC, 50/60 Hz			R		
24 VAC, 50/60 Hz			T		
Special			K		
ARRANGEMENT					
Off-Delay mode			2		
Interval mode			3		
FEATURES					
Standard					С
Special					K

ACCESSORIES

Surface Mounting Socket	000-825-63-00		
Retaining clip for use with socket	319-025-06-00		
Panel mount bezel kit	319-261-44-00		
Panel mount socket kit	314-260-07-00		

SPECIFICATIO	DNS	DIMENSIONS (INCHES/MILLIMETERS)	
MODELS	OFF-Delay mode Interval mode	← 2.00	
RANGES AND MINIMUM SETTINGS	Three dial-selected adjustable ranges 0.035–1.0 SEC 0.18–10 SEC 1.8–100 SEC	50.80 2.00 50.80	
LOAD RELAY CONTACT RATING	TYPE DPDT, hard wired LIFE 50,000,000 operation (no load) CONTACT 7A resistive at 120 or RATING 240V 1/10 HP at 120V	$ \begin{array}{c c} \hline 5.80 \\ \hline 14.73 \end{array} $	
TEMPERATURE RATING	32 to 158° F (0 to 70° C)		
MOUNTING	PLUG-IN 11-PIN BASE; mounts in any position OPTIONAL: surface-mounting socket panel-mounting bezel kit plug-on socket kit	$\left \frac{2.19}{55.60} \longrightarrow \right \qquad \left \frac{2.19}{55.60} - \frac{2.19}{55$	
POWER REQUIREMENTS	120 VAC 95 to 132V, 50/60 Hz, 0.02A 240 VAC 190 to 264V, 50/60 Hz, 0.02A	2.13	
SETTING ACCURACY	10% at full scale	53.97	
REPEAT ACCURACY	Varies as a function of line voltage and temperature but not of reset time (see Recycle Characteristics) ± 1% of setting or 2.0 mSEC, when temperature is constant and line voltage is constant or varies within limits* ± 4% of setting or 2.0 mSEC, when line voltage is constant and temperature varies within limits* ± 6% of setting or 2.0 mSEC, when line voltage and temperature vary within limits* *Variations of line voltage must be within 95 and 132V; of temperature between 0° and 70°C (32° and 158°F); and reset/start time must be at least 75 mSEC.	d d	
RESET TIME	OFF-DELAY: 75 mSEC during timing or after time-out		
START	INTERVAL-ON-DELAY: 45 mSEC (for momentary start wiring)		
POWER INTERRUPTION	OFF-DELAY A power failure over 5 mSEC during cause relay drop-out. If power is res 75 mSEC, the unit will re-energize it continue timing. If the power loss is the unit will lock in to the timed-out de-energized) position until reset. INTERVAL-ON-DELAY A power failure over 5 mSEC causes drop-out. Restoring power in up to 7 will re-energize the relay and timing continue. A power loss over 75 mSEC	stored in up to s relay and over 75 mSEC (relay relay 75 mSEC	

always reset the timer fully.

Dust, moisture and impact-resistant molded plastic case

SHIPPING: 10 oz.

NET: 6 oz.

HOUSING

WEIGHT