Pracciira

Diaphragm Switch


D1S, D2S, D1H, D2H Series

Features

- Stripped and housed versions available
- High accuracy
- ldeal for pressure or vacuum
- Easy setpoint adjustment
- ► NEMA 4 (Housed Models)
- Up to 3 setpoints available in one switch

Applications

- Pump & compressor monitoring
- Engine monitoring
- Machine tools
- Hydraulic power units
- Medical equipment
- Waste management
- ► Food & beverage
- Factory automation
- Metal working



General Specifications*

Accuracy:	± 0.5% of the adjustable range			
Switch: Type: Rating:	Single pole double throw (SPDT) Snap Action; single or dual circuit 10 amps @ 125/250 VAC; 3 amps @ 480 VAC (Class A or H limit switch). Consult sales drawing for ratings of optional limit switches.			
Wetted Parts: Process Fitting: Diaphragm:	304 stainless steel 17-7 PH stainless steel			
Enclosure:	Anodized aluminum (housed models)			
Electrical Connection:	Free leads approximately 18" long, #16 AWG and 1/2" NPT conduit connection for housed models			
Enclosure Ratings:	Housed Models: NEMA 4 Stripped Models: NEMA 1			
Pressure Connection:	1/4" NPT Female			
Approvals: UL (optional):	Stripped (D1S and D2S) models may be ordered as UL Recognized components (UR) on request. Housed (D1H and D2H) models may be ordered as UL Listed on request (UL File No. E42816).			

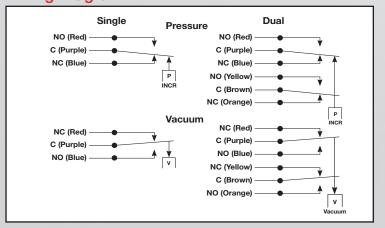
^{*} See product configurator for additional options.

Wiring Code

Lead	Circuit #1		Circuit #2	
	Pressure	Vacuum	Pressure	Vacuum
Normally Closed	Blue	Red	Orange	Yellow
Common	Purple	Purple	Brown	Brown
Normally Open	Red	Blue	Yellow	Orange

Approvals (cont.): CSA (optional):	All models may be ordered as CSA listed under Class 3231 02, File LR22355 on request.		
PED (European):	Compliant to PED 97/23/EC		
Temperature Range: Operating:	-40° to +165°F (-40° to +74°C)		
Storage:	-65° to +200°F (-54° to +93°C)		
Adjustment Instructions: Pressure:	Turn adjustment screw counterclockwise to raise actuation point.		
Vacuum:	Turn adjustment screw clockwise to increase setpoint (higher vacuum).		
Options:	- NEMA 4X enclosure (housed models only) - Cleaned for oxygen service - Factory pre-set		
Shipping Weight:	Stripped Versions: 1.5 lbs. approximate Housed Versions: 1.75 lbs. approximate		

Wiring Diagram

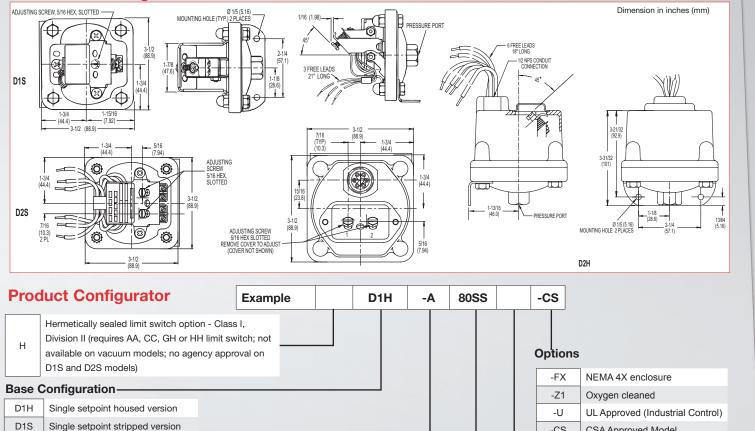




Diaphragm Switch

Technical Drawing

D1S, D2S, D1H, D2H Series



Limit Switch¹

D2H

D2S

D3H4

-A | 10 amps @ 125/250 VAC; 3 amps @ 480 VAC; (standard for pressure range 3SS, 80SS or 150SS)

Dual setpoint housed version

Dual setpoint stripped version

Triple setpoint housed version

- -B 10 amps @ 125/250/480 VAC; 2 amps @ 600 VAC; 0.05 amps @ 125 VDC; 0.03 amps @ 250 VDC
- -C 10 amps @ 125/250/480 VAC; 2 amps @ 600 VAC; 0.1 amps @ 125 VDC; 0.05 amps @ 250 VDC
- -H 10 amps @ 125/250 VAC; 3 amps @ 480 VAC; (standard for pressure range 2SS or 18SS)
- -M 10 amps @ 125/250 VAC; 3 amps @ 480 VAC; 0.5 amps @ 125 VDC; 0.25 amps @ 250 VDC (not UL approved)
- -GH 1 Amp @ 125 VAC; 1 Amp @ 24 VDC with gold contacts (not UL approved)
- -AA Hermetically sealed; 4 amps @ 125/250 VAC (not available on 2SS or vacuum models)
- -CC Hermetically sealed; 10 amps @ 125/250 VAC (not available on 2SS or vacuum models)
- -GH Hermetically sealed; 1 Amp @ 125 VAC with gold contacts (not available on 2SS or vacuum models)
- -HH Hermetically sealed; 5 amps @ 125/250 VAC (not available on 2SS or vacuum models)
- -AA Triple setpoint limit switch 4 amps @ 125/250 VAC (not available on hermetically sealed models)

-FX	NEMA 4X enclosure				
-Z1	Oxygen cleaned				
-U	UL Approved (Industrial Control)				
-CS	CSA Approved Model				
-Wxxx	Extra wire length (XXX = inches)				
-Sxxx	Factory pre-set (consult factory)				

Pressure Connection

ш		Std 1/4" NPT female pressure connection
	-P2	1/2" NPT female pressure connection

Adjustable Range

	Adjustable Range (PRESSURE)			Approx. Deadband ²	Proof	
	Decreasing	g - psi (bar)	Increasing - psi (bar)		(Actuation Value)	Pressure
	Min	Max	Min	Max	psi (bar)	psi (bar)
2SS ³	0.018 (.0)	1.65 (.1)	0.068 (.0)	1.7 (.1)	.0205 (.00)	3 (.2)
388	.03 (.00)	2.85 (.2)	.18 (.02)	3 (.2)	.0715 (.001)	10 (.7)
18SS	.4 (.03)	17.74 (1.2)	.66 (.05)	18 (1.2)	.1226 (.0102)	60 (4.1)
80SS	.5 (.03)	76.6 (5.3)	3.9 (.3)	80 (5.5)	1.6 - 3.4 (.12)	160 (10.9)
150SS	1.5 (.1)	144 (9.9)	7.5 (.5)	150 (10.3)	2.3 - 6 (.24)	300 (20.4)

	Adjustable Range (VACUUM)				Approx. Deadband ²	Proof
	Decreasing - In. Hg Increasing - In. Hg		(Actuation Value)	Pressure		
	Min	Max	Min	Max	In. Hg	In. Hg
3SS	0.06	5.72	0.34	6	.1428	20
18SS	0.8	29.2	1.6	30	.48	30

NOTES

- 1 Consult Supplemental Guide for specific deadband values
- ² Deadband values indicated when used with the "standard" limit switch
- ³ Not available with hermetically sealed limit switches (no CSA)
- ⁴ Available only with AA (not hermetically sealed) limit switch

