#### **Features**

- ▶ Explosion proof housing
- High reliability
- ► Extremely long life
- UL & CSA listed

### **Applications**

- Power plants
- Water pumps
- Hydraulic power units
- Pneumatic devices
- General industrial applications
- Oil & gas applications



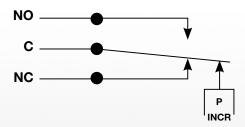
### **General Specifications\***

Electrical Characteristics:	All models incorporate Underwriters Laboratories, Inc. and CSA Listed single pole double throw snap- action switching elements			
Accuracy:	± 2% of the adjustable range			
Switch:	Single pole double throw (SPDT) snap action; single circuit			
Wetted Parts: Process Fitting: Diaphragm:	Anodized aluminum Buna-N			
Enclosure:	Anodized aluminum			
Electrical Connection:	Internal screw terminals via 1/2" NPT conduit connector			
<b>Enclosure Ratings:</b>	NEMA 7, 9			
Pressure Connection:	1/4"-18 NPT female (standard)			
Approvals: UL:	File No. E37043; approved for hazardous locations, Class I, DIV 1, Groups C&D, Class II Groups E, F, & G; not available on 1600 psi range			
CSA:	Class 3238-01, File No. 022354-0- 000			
PED (European):	Compliant to PED 97/23/EC			

* See product configurator	for additional options.	
----------------------------	-------------------------	--

Temperature Range:						
Operating:	-4° to +140°F (-20° to +60 °C)					
Storage:	-40° to +200 °F (-40° to +93°C)					
Adjustment Instructions:	Loosen setscrew with a #10 allen wrench. With screwdriver, turn adjustment screw clockwise to increase and counterclockwise to decrease the actuation point. Tighten setscrew after desired setting is reached.					
Options:	<ul> <li>Viton® diaphragm</li> <li>Teflon diaphragm</li> <li>Hermetically sealed limit switch</li> <li>Factory preset</li> </ul>					
Shipping Weight:	3.75 lbs. approximate					

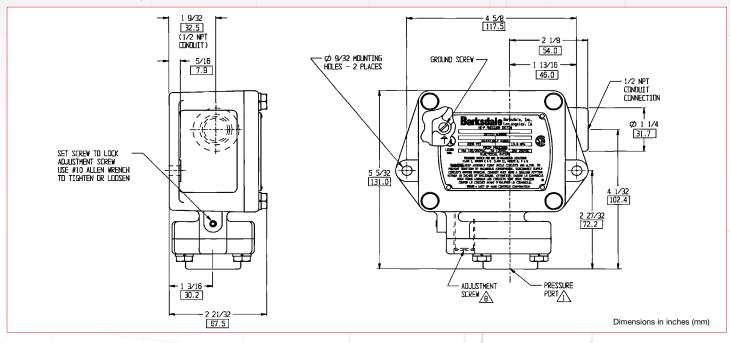
## **Wiring Diagram**

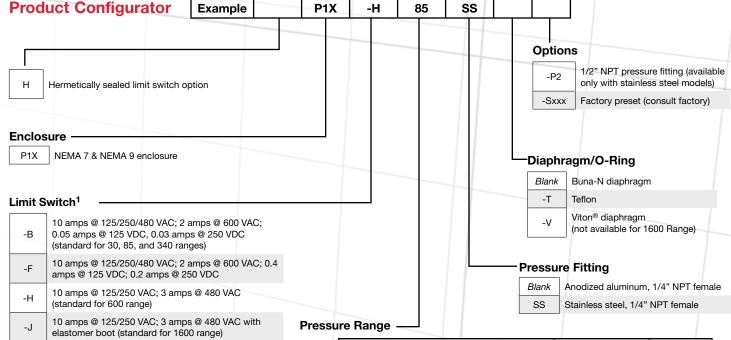




# **Explosion Proof Dia-Seal Piston**

#### **Technical Drawing**





		Adjustable Range				Approx. Deadband <sup>2</sup>	Proof
		Decreasing - psi (bar)		Increasing - psi (bar)		(Actuation Value)	Pressure
		Min	Max	Min	Max	psi-(bar)	psi (bar)
	30	.5 (.03)	28.5 (1.9)	1 (.1)	30 (2)	.1 - 1.5 (.071)	2000 (133)
	85	3 (.2)	81.5 (5.4)	4 (.3)	85 (5.7)	.25 - 3.5 (.0223)	2000 (133)
	340	6 (.4)	331.5 (22)	7 (.5)	340 (23)	1 - 8.5 (.076)	2000 (133)
	600	25 (1.7)	581 (39)	27 (1.8)	600 (40)	2 - 19 (.13 - 1.3)	2000 (133)
I	1600³	400 (27)	1520 (101)	480 (32)	1600 (107)	20 - 80 (1.3 - 5.3)	2000 (133)

10 amps @ 125/250/480 Vac; 2 amps @ 600 VAC;

0.05 amps @ 125 VDC; 0.03 amps @ 250 VDC 10 amps @ 125/250 VAC; 3 amps @ 480 VAC; 0.5

amps @ 125 VDC; 0.25 amps @ 250 VDC

Hermetically sealed; 5 amps @ 125/250 VAC

1 amp @ 125 VAC gold contacts

-K

-M

-GH

<sup>&</sup>lt;sup>1</sup> Consult sales drawing for specific deadband values

<sup>&</sup>lt;sup>2</sup> Deadband values indicated when used with the "standard" limit switch

 $<sup>^{\</sup>rm 3}$  This range not UL/CSA approved