Hand-held thermometer, precision version **Model CTH6500** Model CTH65I0, ATEX version

WIKA data sheet CT 55.10











for further approvals see page 2-3

Applications

- Calibration of thermometers
- Temperature measurement for the purposes of quality assurance
- Measurements in service and maintenance applications
- Long-term monitoring and online documentation

Special features

- High accuracy of 0.03 K with Pt100
- One- and two-channel versions
- Connection possibilities for various probe types
- Intrinsically safe version Ex ib IIB T4 Gb



Hand-held thermometer model CTH6500

Description

The all-purpose model CTH6500 hand-held thermometer, for superior mobile temperature measurement, is notable for its precision, flexibility and ease of handling.

In addition to Pt100 resistance thermometers, it can also process signals from typical thermocouples. Thus temperatures from -200 ... +1,500 °C (-328 ... +2,732 °F) can be measured.

The explosion proof version is only for measuring Pt100 resistance thermometers available.

Through its high accuracy of 0.03 K in ranges from -100 ... +150 °C (-148 ... +302 °F), this instrument can also be used as a reference instrument in biotechnology, pharmaceutical and food industries. The CTH6500 is thus also ideal for all service and maintenance tasks.

Low-drift measuring amplifiers ensure small measurement errors, while easy-to-use adjustment features considerably simplify adjustments and calibrations:

■ Calibration by code for fast setting of standard probes via identification numbers

Physical calibration of probe and display at one, two or three different temperatures

In this way it is possible to reduce measuring errors to a minimum and ensure a high display accuracy.

Additional fields of application

The instrument has been primarily designed for temperature measurement, though it can, with the appropriate probes, also be used for:

- Humidity measurement with a combined temperaturehumidity probe
- Flow measurement from 0.1 ... 40 m/s with a vane sensor

The calibration and adjustment possibilities above are also applicable to these measurement parameters.

WIKA data sheet CT 55.10 · 07/2016

Page 1 of 6



Specifications

Hand-held thermometer	Model CTH6500	Model CTH65I0		
Probe types	Pt100, thermocouples, humidity, flow	Pt100		
Measuring inputs	1 or 2	1 or 2		
Measuring ranges				
Pt100	-200 +600 °C (-392 +1,112 °F)	Pt100 -200 +600 °C (-392 +1,112 °F)		
Thermocouples	-200 +1,500 °C (-392 + 2,732 °F)	-		
Humidity	0 100 % r. h.	-		
Flow	0 40 m/s	-		
Accuracies				
Resistance thermometer type Pt100	0.03 K for -50 +199.99 °C (-58 +394.98 °F) 0.05 K for -20050.01 °C (-32858.02 °F) otherwise 0.05 % of reading	0.03 K for -50 +199.99 °C (-58 +394.98 °F) 0.05 K for -20050.01 °C (-32858.02 °F) otherwise 0.05 % of reading		
Thermocouple types K, J, L, N and T	0.2 K for 0 200 °C (32 392 °F) 0.5 K for 200 1,000 °C (392 1,832 °F) 1 K above 1,000 °C (1,832 °F)	-		
Thermocouple types R and S	1 K + 0.1 % of reading	-		
Humidity	1.5 % r. h.	-		
Flow	0.5 % of full-scale value	-		

Digital indicator			
Display			
Screen	Large 4 1/2-digit 2-line LC display with backlighting		
Resolution	0.01 K up to 200 °C, then 0.1 K		
Functions			
Measuring rate	4/s ("fast"); 1/s ("slow")		
Memory	Min/Max		
Functions via key press	Min/Max memory, Hold, Tare, Zero-point adjustment		
Real-time clock	integrated clock with date		
Voltage supply			
Power supply	DC 9 V battery or rechargeable battery		
Battery life	approx. 20 hours of operation with battery		
Permissible ambient conditions			
Operating temperature	0 40 °C (32 104 °F)		
Storage temperature	-10 +50 °C (14 122 °F)		
Communication			
Interface	USB via interface cable		
Case			
Material	impact-resistant ABS plastic, transparent screen		
Dimensions (L x W x H)	200 x 93 x 44 mm (7.87 x 3.66 x 1.73 in)		
Weight	350 g (0.77 lbs.)		

Approvals

Logo	Description	Land
C€	EU declaration of conformity for CTH6500 EMC directive EN 61326 emission (group 1, class B) and interference immunity (industrial application)	European Community

Logo	Description		Land
€ €	EU declaration of conformity ■ EMC directive EN 61326 emission (group ■ ATEX directive - Ex i Zone 1 gas	for CTH65I0 1, class B) and interference immunity (industrial application) [II 2G Ex ib IIB T4 Gb] T4 at 0 40 °C	European Community
ERE	EAC Electromagnetic compatibility		Eurasian Economic Community
©	GOST Metrology, measurement techn	nology	Russia
6	KazInMetr Metrology, measurement techn	nology	Kazakhstan
-	MTSCHS Permission for commissioning		Kazakhstan
	Uzstandard Metrology, measurement techn	nology	Uzbekistan

Certificates

Certificate	
Calibration	Standard: 3.1 calibration certificate per DIN EN 10204 Option: DKD/DAkkS calibration certificate
Recommended recalibration interval	1 year (dependent on conditions of use)

Approvals and certificates, see website

Temperature probes

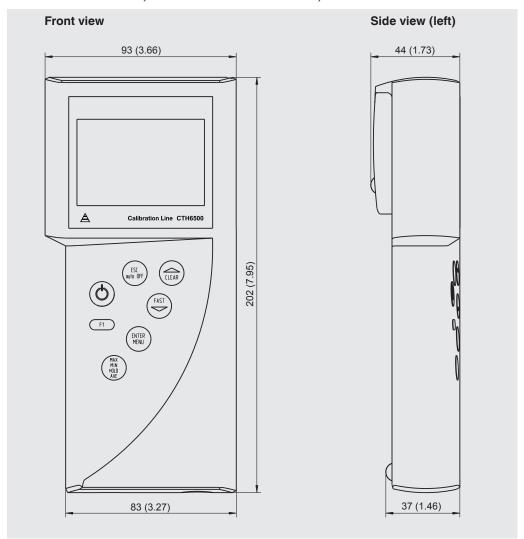
Standard probe	Temperature range	
(immersion probe)	°C	°F
Pt100, d = 3 mm, l = 150 mm (d = 0.12 in, l = 5.91 in)	-200 +450	-392 +842
Pt100, d = 3 mm, l = 300 mm (d = 0.12 in, l = 11.81 in)	-200 +450	-392 +842
Pt100, d = 6 mm, l = 300 mm (d = 0.24 in, l = 11.81 in)	-200 +450	-392 +842
TC K, d = 3 mm, l = 300 mm (d = 0.12 in, l = 11.81 in)	-200 +1,100	-392 +2,012
TC K, d = 3 mm, I = 500 mm (d = 0.12 in, I = 19.69 in)	-200 +1,100	-392 +2,012

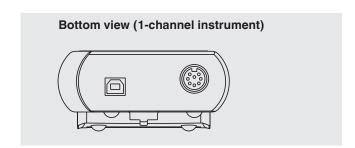


Fig. left: combined temperature-humidity probe Fig. centre: immersion probe Fig. right: vane flow sensor

Dimensions in mm (in)

Hand-held thermometer, model CTH6500 and CTH65I0, ATEX-version





Features of the hand-held thermometer

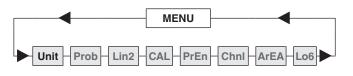
- Simple handling
- Large display with dual temperature display and bargraph
- Min/Max value for monitoring of temperature limits
- Mean value function for statistical evaluation
- "Fast mode" for faster measurements up to 4/s
- Selectable channel can be switched off to improve the clarity of the display data
- Recording and visualisation of temperature cycles with the help of the DE-Graph software
- Data logger (optional)

Operation

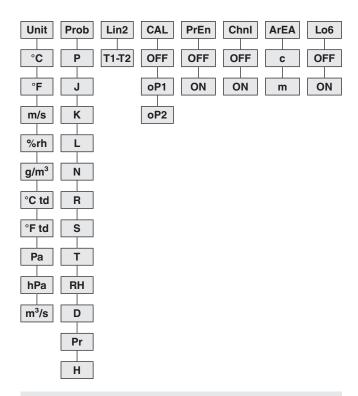
In the **SETUP** menu, a menu point can be selected and altered using the **UP** and **DOWN** keys. **ENTER** and **ESC** are used for confirmation and exit.

The operator menu is intuitively understandable and is subdivided into only two levels:

Main menu for the selection of the basic functions and parameter menu for setting the parameters.



Main menu for CTH6500



Parameter menu for CTH6500



- 1 Probe holder
- (2) Connection port 1 for temperature probe
- 3 Connection port 2 for temperature probe
- 4 USB connection port for PC
- 5 Keyboard
- 6 Large LC display

Scope of delivery

- Model CTH6500 hand-held thermometer incl. 9 V battery or model CTH65I0 intrinsically safe hand-held thermometer incl. 9 V battery
- 3.1 calibration certificate per DIN EN 10204
- Choice of temperature probes

Option

■ DKD/DAkkS calibration certificate

Accessories

Temperature probes

- Immersion probe
- Penetration probe
- Surface probe
- Moisture/temperature probe
- Customer-specific probes are available on request
- Adapter for thermocouples, DIN on TC miniature connector
- Spare DIN connector for the probe

Voltage supply

- AC adapter
- 9 V rechargeable battery and charger
- 9 V battery

Test case

- Transport case, robust
- Case set with rechargeable battery, charger, power supply unit, interface cable and software
- Case set with power supply unit AC 100 ... 260 V, interface cable and software

Service case



Intrinsically safe hand-held thermometer, model CTH65I0

Software

- DE-Graph software
- PC adapter cable USB

Ordering information

Model / Version / Data logger / Probe at input 1 / Probe at input 2 / Service case / Calibration / Additional ordering information

© 02/2004 WIKA Alexander Wiegand SE & Co. KG, all rights reserved.

The specifications given in this document represent the state of engineering at the time of publishing. We reserve the right to make modifications to the specifications and materials.

Page 6 of 6

WIKA data sheet CT 55.10 · 07/2016



WIKA Alexander Wiegand SE & Co. KG Alexander-Wiegand-Straße 30

63911 Klingenberg/Germany Tel. +49 9372 132-0 Fax +49 9372 132-406

info@wika.de www.wika.de