

# **TELEDYNE HASTINGS INSTRUMENTS**

DVT (Digital VT)
DCVT (Digital CVT)

### Vacuum Measurement

### **RANGES**

DV-4 (0.1 – 20 Torr) DV-5 (0.1 – 100 mTorr) DV-6 (1 – 999 mTorr)

### **FEATURES**

- Linear Analog Output (DCVT):
   0 1 VDC / 0 5 VDC / 0 10 VDC
   0 20 mA / 4 20 mA
- Digital Output RS232 (DCVT)
- Dual Setpoint Control Relays (DCVT)
- Bright, Easy-to-Read Digital Display
- Available in Torr, mbar, or Pascal
- Compatible with Calibration Reference Tubes

### **APPLICATIONS**

- Refrigeration / HVAC
- Power/Transformer Fill & Maintenance
- Cryogenics/Vacuum Insulation
- Vacuum Coating
- Vacuum Furnaces
- Freeze Drying
- Accelerators

### **BENEFITS**

- Proven Reliability / Less Downtime
- Easy Installation and Operation
- Low Cost

# & DCVI Vacuum Measurement







Download a free QR reader from your smart phone app store



# **Description & Specifications**

### DESCRIPTION

The Teledyne Hastings Instruments' DVT & DCVT are digital readout versions of the successful VT/CVT-Series "Hastings Gauges" which have generated loyal customers for over 50 years. A reputation has been built on exceptional stability, accuracy, and reliability under the most demanding conditions.

Both the DVT & DCVT feature a precision A/D converter along with a microprocessor to measure the thermocouple vacuum gauge tube's signal output. The microprocessor converts the measurement to a pressure reading by employing the gauge tube's well-defined output/pressure relationship. The result is displayed using a bright 3-digit green LED display. Both the DVT & DCVT are packaged in an 1/8 DIN case which can be panel mounted.

The Digital VT/CVT Vacuum Gauge Meters are available for three of THI's most popular gauge tube families: DV-4, DV-5 and DV-6. These tubes utilize THI's rugged but sensitive noble metal thermocouples that are designed specifically for each range. Tubes are matched and interchangeable without calibration adjustments. They are compensated for temperature and rate of temperature change and are corrosion resistant.

### **DCVT - Digital Vacuum Controller**

The DCVT includes several enhanced features which makes it an attractive solution for many vacuum control automation applications. The DCVT can provide linear analog output (voltage or current) for integration of vacuum measurement with a PLC or other data acquisition system. In addition, the DCVT provides RS232 communication for direct connection of the instrument to a computer. The DCVT also includes two independent user selectable set point relays for process control. The control relays are durable 10 Amp single pole double throw which can be wired in a normally open or normally closed configuration.

Hastings Instruments reserves the right to change or modify the design of its equipment without any obligation to provide notification of change or intent to change.

VCR® is a registered trademark of Cajon Company. Conflat® is a registered trademark of Varian Associates, Inc.

Mini-Conflat™ is a trademark of Varian Associates, Inc.

### **COMMON SPECIFICATIONS (DVT & DCVT)**

| Range            | DVT-4 / DCVT-4<br>DCVT-5<br>DVT-6 / DCVT-6  | 0.1–20 Torr<br>0.1–100 mTorr<br>1–999 mTorr |
|------------------|---|---|
| Digital Accuracy | DCVT-4 ± (20% of reading + 0.01 Torr) (max)<br>DCVT-5 ± (20% of reading + 0.2 mTorr) (max)<br>DCVT-6 ± (15% of reading + 1 mTorr) (max) |   |
|                  | 6-ft power cable and 8-ft sensor cable included.<br>Sensor cable lengths up to 100 ft. are available.                                   |   |

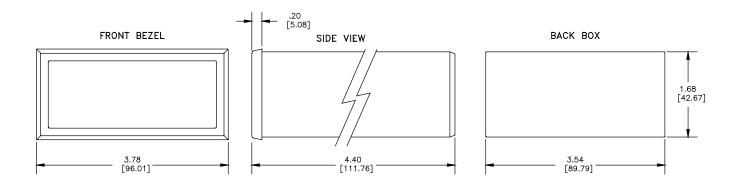
### SPECIFICATIONS DVT (Digital VT)

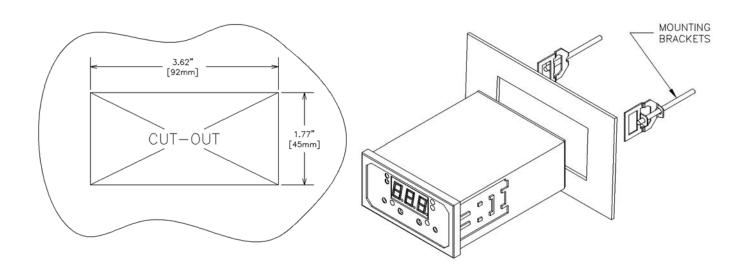
| Operating Temperature  | 5 — 50°C                  |
|--|---------------------------|
| Power Requirements With universal power converter (included) | 90–240 VAC, 47–63 Hz, 2 W |
| DC Input Requirements (If not using universal converter)     | 4.5–5.3 VDC @ 155 mA      |
| Connector  | 6 pin Terminal Block      |
| Weight (approx.)   | 0.5 lbs. (0.2 kg)         |

### SPECIFICATIONS DCVT (Digital CVT)

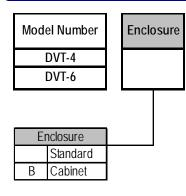
| Operating Temperature                                | -20 — 70°C  |
|--|---|
| Power Requirements                                   | 90 - 250 VAC, 47 - 63 Hz, 5 W   |
| DC Input Requirements<br>(If not using AC input)     | 22 - 25 VDC, 1.5 W  |
| <b>Connector</b><br>(Gauge Tube, Analog Out, Relays) | 12 pin Terminal Block   |
| Connector<br>(RS232 Serial Port)                     | 6P6C Modular  |
| Weight (approx.)                                     | 0.7 lbs. (0.3 kg)   |
| Analog Output Accuracy                               | DCVT-4 ± (20% of reading + 0.02 Torr) (max) DCVT-5 ± (20% of reading + 0.4 mTorr) (max) DCVT-6 ± (15% of reading + 2 mTorr) (max) |
| Serial Communications                                | RS232, 9600 — 19200 baud  |
| Relays   | 250 VAC @ 10 Amp<br>100 VDC @ 5 A (max)<br>5 VDC @ 0.1 Amp (min)  |

# **Outline Drawings**





# **DVT** Selection Chart



### **DVT Shipment Includes**

- DVT Electronics Module
- 8 Foot Gauge Tube Cable
- AC/DC Universal Power Supply
- · AC Plug Adapter
- Panel Mount Hardware

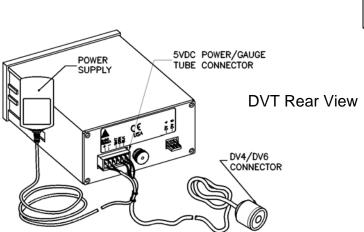


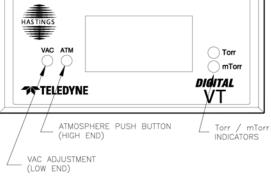


**DVT** in Cabinet Enclosure

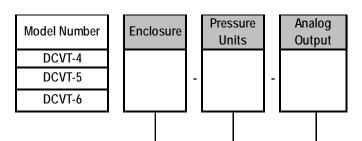
| Stock #    | DVT Cables                 |
|------------|----------------------------|
| CB-DVT-8   | Cable, Digital VT,8' (std) |
| CB-DVT-25  | Cable, Digital VT, 25'     |
| CB-DVT-50  | Cable, Digital VT,50'      |
| CB-DVT-100 | Cable, Digital VT, 100     |
| CB-DVT-XXX | Cable, Digital VT, SPCL'   |

| Stock #   | DVT Cables       |
|-----------|------------------|
| 12-01-165 | UK Service       |
| 12-01-164 | European Service |





# **DCVT** Selection Chart





| Enclosure |          |
|-----------|----------|
|           | Standard |
| В         | Cabinet  |

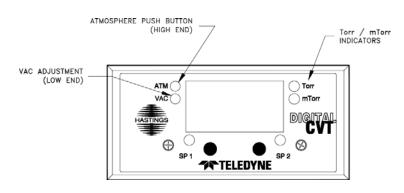
| Pressure Units |        |  |
|----------------|--------|--|
| 01             | Torr   |  |
| 02             | mbar   |  |
| 03             | Pascal |  |

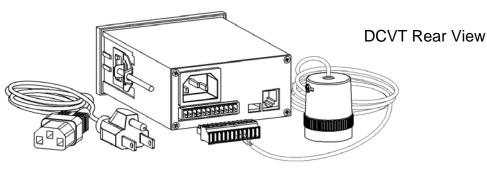
| Analog Output |                      |
|---------------|----------------------|
| 01            | 0 - 1 VDC Non-Linear |
| 02            | 0 - 1 VDC Linear     |
| 03            | 0 - 5 VDC Linear     |
| 04            | 0 - 10 VDC Linear    |
| 05            | 4 - 20 mA Linear     |
| 06            | 0 - 20 mA Linear     |

| DCVI | Shipmen | t Includes |
|------|---------|------------|

- DCVT Electronics Module
- 8 Foot Gauge Tube Cable
- AC Cordset
- · Panel Mount Hardware

| Stock #     | DCVT Cables                  |
|-------------|------------------------------|
| CB-DCVT-8   | Cable, Digital CVT, 8' (std) |
| CB-DCVT-25  | Cable, Digital CVT, 25'      |
| CB-DCVT-50  | Cable, Digital CVT, 50'      |
| CB-DCVT-100 | Cable, Digital CVT, 100      |
| CB-DCVT-XXX | Cable, Digital CVT, SPCL'    |

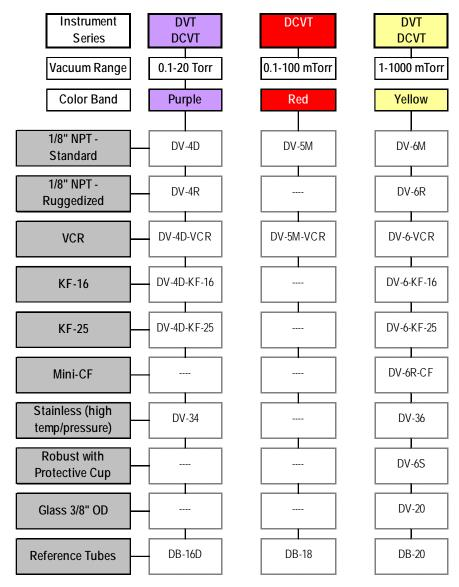




# **Gauge Tube Selection Chart**

Gauge tubes are sold separately.

For an entire list of available gauge tubes for use with the DVT & DCVT, see Product Bulletin PB-105.



Note: Color band is not used on all tubes.

For proper accuracy and performance, Teledyne Hastings Vacuum Gauges should always be used with the proper range of Teledyne Hastings Vacuum Gauge Tubes.



Telephone: (757) 723-6531 Toll Free: (800) 950-2468 Fax: (757) 723-3925

World Wide Web: http://www.teledyne-hi.com E-mail: hastings\_instruments@teledyne.com

P.O. Box 1436 Hampton, VA 23661





